


Alto Staffing Self-Enrollment

Let's Get Started!


Head to kittrellpay.com and find the little widget for Alto employees and hit "Sign Up Here!".



Employee ID

Alto sends us employee ID's as soon as employees are onboarded.


Use your employee ID as your "key" to get into the self-enrollment process.



Contact Information


Enter your contact info here to get started.

Kittrell Paycard respects your privacy and will never sell your share your contact information with anyone!



Mailing Address

Next up, we need a physical address. This is part of the ID verification process, but also allows us to ship you a plastic/physical card if you need or want one in the future.




Identification

Lastly, we'll need your SSN and DOB. This is also a mandatory part of the ID verification process.



Review Your Information

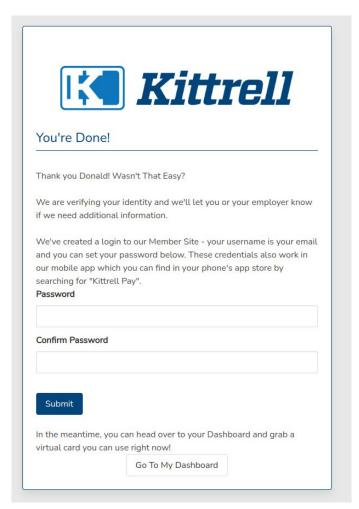
Before submitting, review your input for any errors. You can click on any piece you need to modify.



All Done!

That's everything we need to get started. Your account will be created and the account information sent to your employer so they can set up direct deposit.

We also created a login for you on our member website at kittrellpay.com, but we'll ask you to set up your own password here.



The Member Site

After agreeing to a few legal documents, you'll reach your dashboard where you can grab your virtual card, add it to your mobile wallet, and start using it right away!

We also have a great mobile app you can find in your phone's app store by searching "Kittrell Pay".

